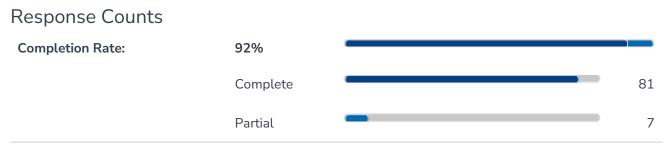
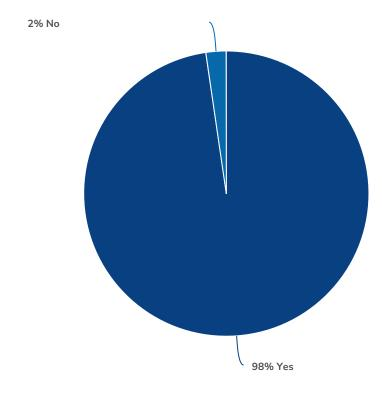
Report for Campus Climate Survey

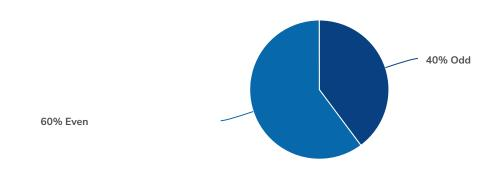


1. Are you at least 18 years old?



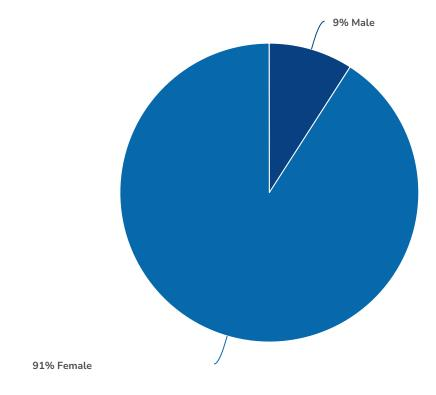
Value	Percent	Responses
Yes	97.7%	86
No	2.3%	2

2. Is the last digit of your birth year odd or even?



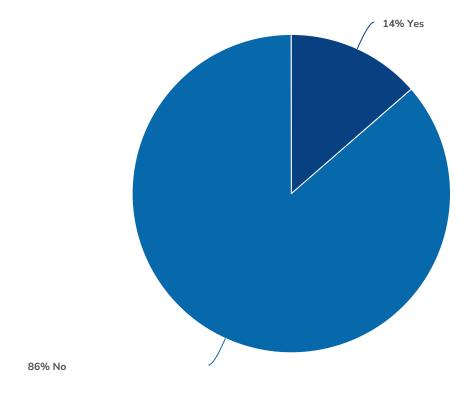
Value	Percent	Responses
Odd	39.8%	35
Even	60.2%	53

3. What was your sex assigned at birth?



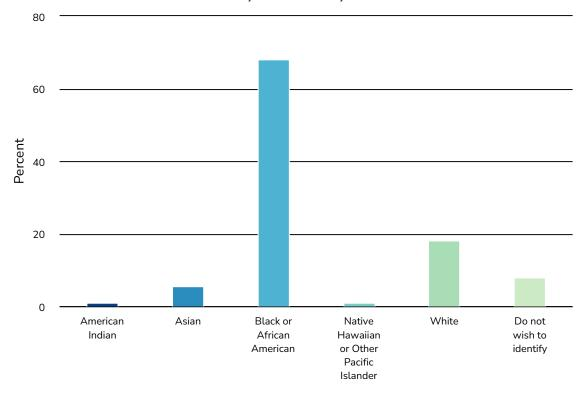
Value	Percent	Responses
Male	9.1%	8
Female	90.9%	80

4. Are you "Hispanic or Latino or Spanish Origin?" (The term "Hispanic or Latino or Spanish Origin" is defined as a person of Cuban, Mexican, Puerto Rican, South or Central American, or other Spanish culture or origin, regardless of race.)



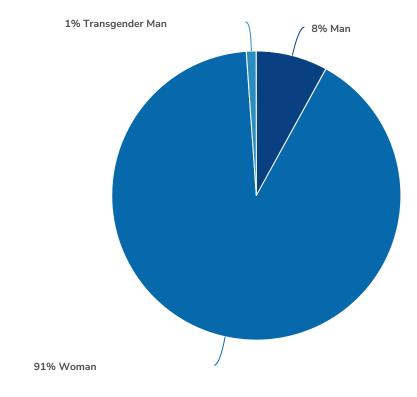
Value	Percent	Responses
Yes	13.6%	12
No	86.4%	76

5. Select one or more races that you identify as:



Value	Percent	Responses
American Indian	1.1%	1
Asian	5.7%	5
Black or African American	68.2%	60
Native Hawaiian or Other Pacific Islander	1.1%	1
White	18.2%	16
Do not wish to identify	8.0%	7

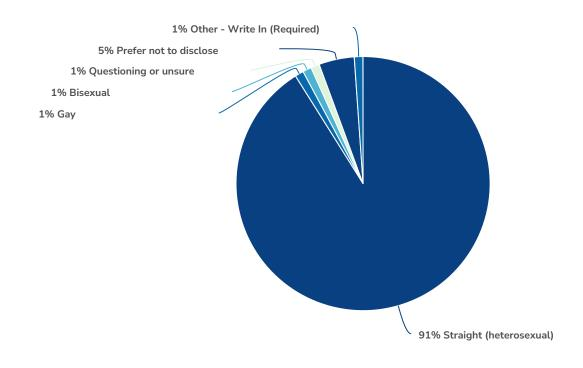
6. What is your current gender identity?



Value	Percent	Responses
Man	8.0%	7
Woman	90.9%	80
Transgender Man	1.1%	1

Other - Write In (Required)	Count
Totals	0

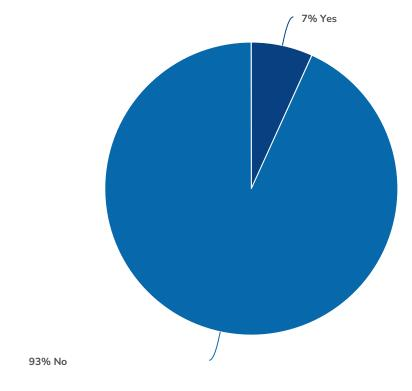
7. Which of the following best describes your sexual orientation?



Value	Percent	Responses
Straight (heterosexual)	90.9%	80
Gay	1.1%	1
Bisexual	1.1%	1
Questioning or unsure	1.1%	1
Prefer not to disclose	4.5%	4
Other - Write In (Required)	1.1%	1

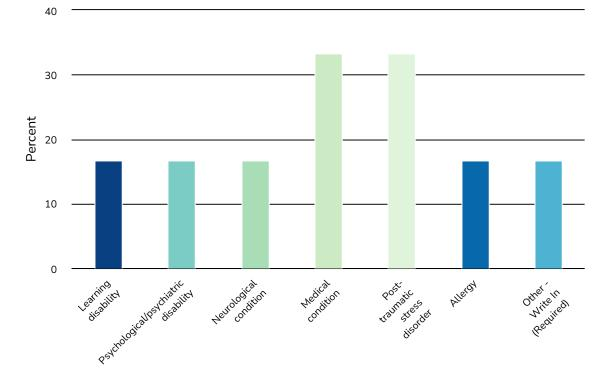
Other - Write In (Required)	Count
N/A	1
Totals	1

8. Do you have any type of disability?



Value	Percent	Responses
Yes	6.8%	6
No	93.2%	82

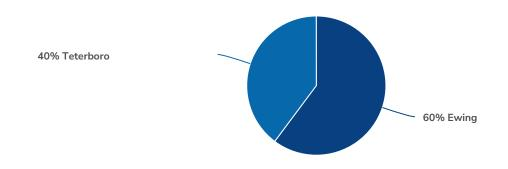
9. Please indicate your disability, check all that apply:



Value	Percent	Responses
Learning disability	16.7%	1
Psychological/psychiatric disability	16.7%	1
Neurological condition	16.7%	1
Medical condition	33.3%	2
Post-traumatic stress disorder	33.3%	2
Allergy	16.7%	1
Other - Write In (Required)	16.7%	1

Other - Write In (Required)	Count
ADHD	1
Totals	1

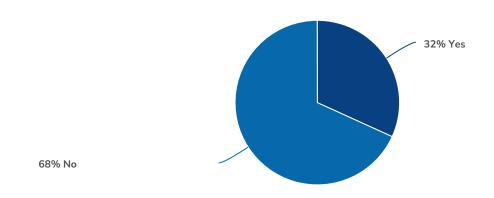
10. On which campus do you take the majority of your classes?



Value	Percent	Responses
Ewing	60.2%	53
Teterboro	39.8%	35

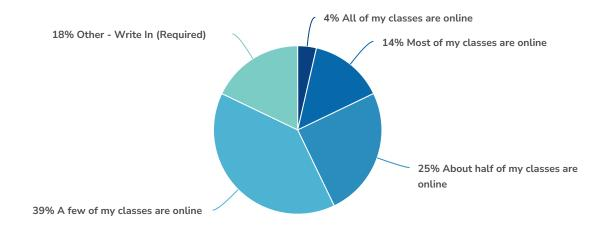
Other - Write In (Required)	Count
Totals	0

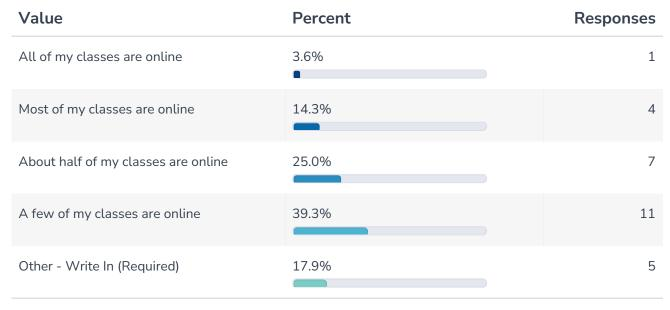
11. Do you currently take any classes online?



Value	Percent	Responses
Yes	31.8%	28
No	68.2%	60

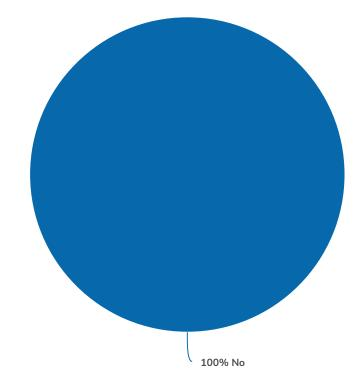
12. Which best describes how many classes you take online?





Other - Write In (Required)	Count
1	1
1 class	1
nutrition	1
one	1
one class	1
Totals	5

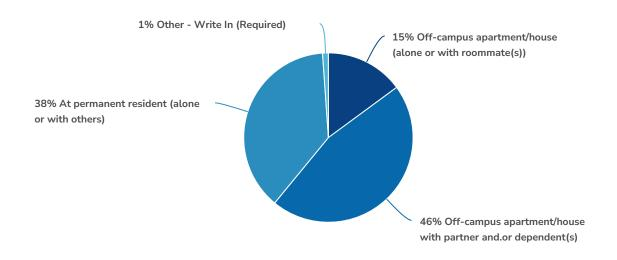
13. Are you a member of any student organization at Jersey College?



Value	Percent	Responses
No	100.0%	88

Responsel D Response

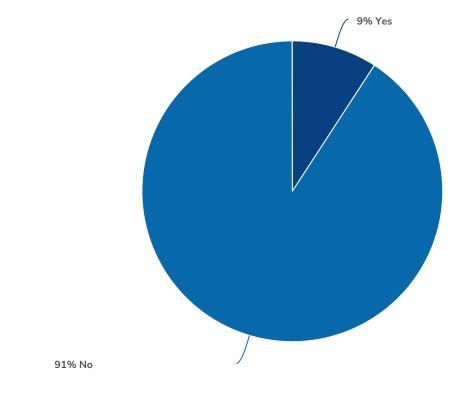
15. Which of the following best describes your off-campus living situation?



Value	Percent	Responses
Off-campus apartment/house (alone or with roommate(s))	14.9%	13
Off-campus apartment/house with partner and.or dependent(s)	46.0%	40
At permanent resident (alone or with others)	37.9%	33
Other - Write In (Required)	1.1%	1

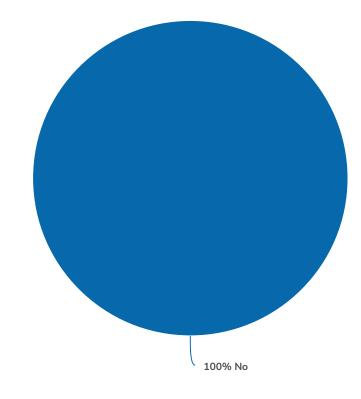
Other - Write In (Required)	Count
Live with family	1
Totals	1

16. Did you ever experience any form of unwanted sexual contact (as described above) before becoming a student at Jersey College?



Value	Percent	Responses
Yes	9.2%	8
No	90.8%	79

17. Since coming to Jersey College, has anyone had unwanted sexual contact with you by using physical force?

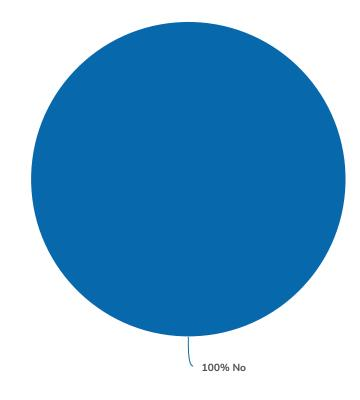


Value	Percent	Responses
No	100.0%	87

18. During this unwanted sexual contact, which of the following happened during the MOST SERIOUS INCIDENT? Check all that apply

Other - Write In (Required)	Count
Totals	0

19. Since coming to Jersey College, has anyone had unwanted sexual contact with you by coercing you or threatening to use physical force?

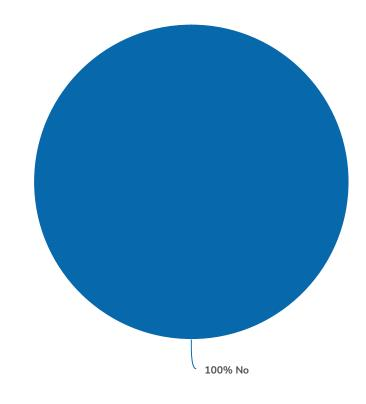


Value	Percent	Responses
No	100.0%	86

20. During this unwanted sexual contact, which of the following happened during the MOST SERIOUS INCIDENT? Check all that apply

Other - Write In (Required)	Count
Totals	0

21. Since coming to Jersey College, has anyone attempted but not succeeded in having unwanted sexual contact with you by using physical force against you?

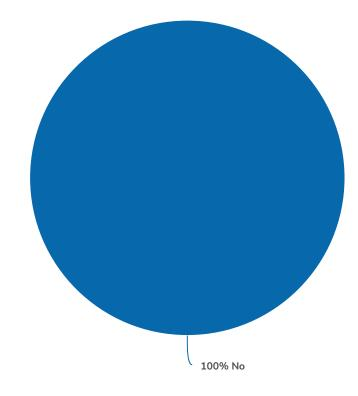


Value	Percent	Responses
No	100.0%	87

22. During this unwanted sexual contact, which of the following happen	ed
during the MOST SERIOUS INCIDENT? Check all that apply	

Other - Write In (Required)	Count
Totals	0

23. Since coming to Jersey College, has anyone attempted but not succeeded in having unwanted sexual contact with you by coercing you or threatening to use physical force against you?




Value	Percent	Responses
No	100.0%	87

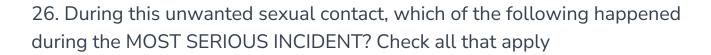
24. During this unwanted sexual contact, which of the following happened during the MOST SERIOUS INCIDENT? Check all that apply

Other - Write In (Required)	Count
Totals	0

25. Since coming to Jersey College, has someone had sexual contact with you when you were unable to provide consent or stop what was happening because you were passed out, drugged, drunk, incapacitated, or asleep? This question asks about incidents you are certain happened.




Value	Percent	Responses
No	100.0%	87



Other - Write In (Required)	Count
Totals	0

27. Since coming to Jersey College, has someone had sexual contact with you when you were unable to provide consent or stop what was happening because you were passed out, drugged, drunk, incapacitated, or asleep? This question asks about incidents you think (but are not certain) happened.



Value	Percent	Responses
No	100.0%	87

28. During this unwanted sexual contact, which of the following happened during the MOST SERIOUS INCIDENT? Check all that apply

No data to display

Other - Write In (Required)

Totals

Count

29. How many separate incidents of unwanted sexual contact have you experienced since you came to Jersey College?
No data to display

30. Did that situation occur in the last 12 months?

31. During this incident wh	at happened to you?
-----------------------------	---------------------

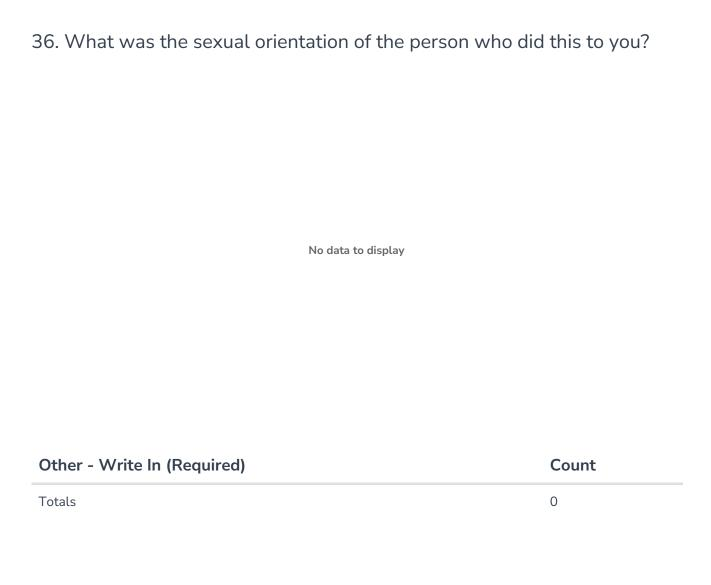
32. Just prior to the incident, do you suspect that you had been given a drug without your knowledge or consent?
No data to display

33. Who did the unwanted sexual contact involve?

Other - Write In (Required)	Count
Totals	0

34. Was the person who did this to you a student at Jersey College when this happened?
No data to display

35. What was the gender of the person who did this to you?



\sim 7	\ A /	4.1	4.1		
3/.	Was	the	other	person	usina

38. Just prior to the incident, had you been drinking alcohol? Keep in mind that you are in no way responsible for the assault that occurred, even if you had been drinking.

39. Just prior to the incident, had you voluntarily been taking or using any drugs other than alcohol? Keep in mind that you are in no way responsible for the assault that occurred, even if you were using drugs.

40. Where did the incident occur?



Other - Write In (Required)	Count
Totals	0



Other - Write In (Required)	Count
Totals	0

43. Did you tell anyone about the incident	t?

44. Did you tell a friend or peer at Jersey College (e.g., roommate, close friend)?
No data to display

46. Did you tell a friend or peer NOT at Jersey College?

47	$rac{1}{2}$	4.1		
4/.	Did	their	resi	ponse

48. Did you tell a romantic partner at Jersey College (other than the persor who did this to you)?
No data to display

50. Did you tell a romantic partner NOT at Jersey College (other than the person who did this to you)?
No data to display

$\overline{}$	4	$rac{1}{2}$	4.1		
5	Ι.	Did	their	resp	onse

52. Did you tell a family member (e.g., parent or guardian, other family member)?
member).

54. Did you tell a religious leader NOT at Jersey College?

56. Did you tell a therapist/counselor NOT at Jersey College?

	$rac{1}{2}$	4.1		
5/.	Did	their	rest	onse

58. Did you tell a healthcare provider NOT at Jersey College?

60. Did you tell Jersey College Human Resources?

62.	Did	you	tell	the	Jersey	College	Office	of	Student	Conduct)

64. Did you tell a Jersey College faculty or staff member?

66. Did you tell a Jersey College field instructor/intern supervisor?
No data to display

68. Did you tell the Jersey College Office of Title IX?

69. Did their response:



Yes - Write In (Required)	Count
Totals	0

71	$D \cdot I$	4.1		
/ 1.	Did	their	respo	onse:

Totals		0
Yes - Write In (Required)		Count
	No data to display	
relationship to that person)?		
72. Did you tell another person	NOT at Jersey College (ple	ease specify your

73. Did their response:

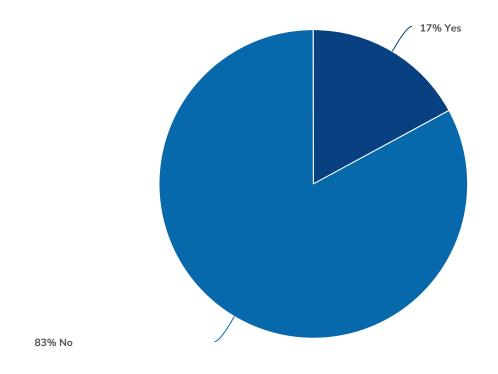
1. Did you file a formal complaint about this incident to anyone at the
ollege?
No data to display

75. Why didn't you tell anyone (check all that apply)?

Other - Write In (Required)	Count
Totals	0

76. How long after the incident did you first tell someone what happened?
No data to display

77. Have you ever been romantically involved with someone (dating/hooking up with/married to/living with/or other involvement) since coming to Jersey College?



Value	Percent	Responses
Yes	17.1%	6
No	82.9%	29

78. Since coming to Jersey College, how often has a person you've dated/been romantically involved with done the following things to you? Only include when that person did it to you first. In other words, don't count it if they did it to you in self-defense.

	Never (0)	Once (1 time)	Sometimes (2- 5 times)	Often (6+ times)	Responses
Scratched me Count Row %	5 83.3%	0 0.0%	0 0.0%	1 16.7%	6
Slapped me Count Row %	6 100.0%	0 0.0%	0 0.0%	0 0.0%	6
Physically twisted my arm Count Row %	6 100.0%	0 0.0%	0 0.0%	0 0.0%	6
Slammed me or held me against my will Count Row %	6 100.0%	0 0.0%	0 0.0%	0 0.0%	6
Kicked me Count Row %	6 100.0%	0 0.0%	0 0.0%	0 0.0%	6
Bent my fingers Count Row %	6 100.0%	0 0.0%	0 0.0%	0 0.0%	6
Bit me Count Row %	6 100.0%	0 0.0%	0 0.0%	0 0.0%	6
Tried to choke me or choked me Count Row %	6 100.0%	0 0.0%	0 0.0%	0 0.0%	6
Pushed, grabbed, or shoved me Count Row %	6 100.0%	0 0.0%	0 0.0%	0 0.0%	6

	Never (0)	Once (1 time)	Sometimes (2- 5 times)	Often (6+ times)	Responses
Dumped me out of a car Count Row %	6 100.0%	0 0.0%	0 0.0%	0 0.0%	6
Threw something at me that hit me Count Row %	6 100.0%	0 0.0%	0 0.0%	0 0.0%	6
Burned me Count Row %	6 100.0%	0 0.0%	0 0.0%	0 0.0%	6
Hit me with a fist Count Row %	6 100.0%	0 0.0%	0 0.0%	0 0.0%	6
Hit me with something hard besides a fist Count Row %	6 100.0%	0 0.0%	0 0.0%	0 0.0%	6
Beat me up Count Row %	6 100.0%	0 0.0%	0 0.0%	0 0.0%	6
Assaulted me with a gun or knife Count Row %	6 100.0%	0 0.0%	0 0.0%	0 0.0%	6
Totals Total Responses		_			6

79. Since coming to Jersey College, how often has a person you've dated/been romantically involved with done the following things to you using the internet or a cell phone?

	Never (0)	Once (1 time)	Sometimes (2-5 times)	Often (6+ times)	Responses
Pressured me to sext (sending a sexual text or naked photo of myself) Count Row %	6 100.0%	0 0.0%	0 0.0%	0 0.0%	6
Sent a sexual text or naked photo of himself/herself/themselves to me that I did not want Count Row %	6 100.0%	0 0.0%	0 0.0%	0 0.0%	6
Sent a sexual text or naked photo or video of me to others without my permission Count Row %	6 100.0%	0 0.0%	0 0.0%	0	6
Shared an embarrassing photo or video of me with others (such as a Snapchat or YouTube video) without permission Count Row %	6 100.0%	0 0.0%	0 0.0%	0 0.0%	6
Used the internet or cell phone to pressure me to have sex or do other sexual activities Count Row %	6 100.0%	0 0.0%	0 0.0%	0	6
Sent a mean or hurtful PRIVATE message (such as a text message, Snapchat, Twitter direct message, etc.) Count Row %	6 100.0%	0 0.0%	0 0.0%	0 0.0%	6
Posted a mean or hurtful PUBLIC message about me that others can see using social media (such as group text, subtweet, etc.) Count Row %	6 100.0%	0 0.0%	0 0.0%	0 0.0%	6

	Never	Once (1 time)	Sometimes (2-5 times)	Often (6+ times)	Responses
Used the internet or cell phone to spread a rumor about me Count Row %	6 100.0%	0 0.0%	0 0.0%	0 0.0%	6
Used the internet or cell phone to send me a threatening message Count Row %	6 100.0%	0 0.0%	0 0.0%	0 0.0%	6
Pressured me to respond quickly to calls, texts, or other messages Count Row %	6 100.0%	0 0.0%	0 0.0%	0 0.0%	6
Used the internet or cell phone to monitor my whereabouts and activities Count Row %	6 100.0%	0 0.0%	0 0.0%	0 0.0%	6
Used the internet or cell phone to threat to harm me physically Count Row %	6 100.0%	0 0.0%	0 0.0%	0 0.0%	6
Sent so many messages (like texts, chats) that it made me feel uncomfortable Count Row %	6 100.0%	0 0.0%	0 0.0%	0 0.0%	6
Used the internet or cell phone to monitor who I talk to or who I am friends with Count Row %	6 100.0%	0 0.0%	0 0.0%	0 0.0%	6
Pressured me for passwords to access my cell phone or online accounts Count Row %	6 100.0%	0 0.0%	0 0.0%	0 0.0%	6
Used my cell phone or online account to pretend they were me Count Row %	6 100.0%	0 0.0%	0 0.0%	0	6

	Never (0)	Once (1 time)	Sometimes (2-5 times)	Often (6+ times)	Responses
Looked at my private information (text messages, emails, etc.) to check up on me without my permission Count Row %	6 100.0%	0 0.0%	0 0.0%	0 0.0%	6
Used information from my social networking site(s) to tease me or put me down Count Row %	6 100.0%	0 0.0%	0 0.0%	0 0.0%	6
Pressured me to share my location using social media (such as a Snapchat) Count Row %	6 100.0%	0 0.0%	0 0.0%	0 0.0%	6
Totals Total Responses					6

80. Since coming to Jersey College, how often has a person you've dated/been romantically involved with done the following things to you?

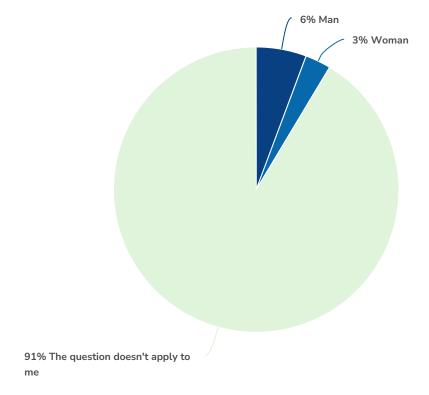
	Never (0)	Once (1 time)	Sometimes (2-5 times)	Often (6+ times)	Responses
Damaged something that belonged to me Count Row %	6 100.0%	0 0.0%	0 0.0%	0 0.0%	6
Said things to hurt my feelings on purpose Count Row %	5 83.3%	0 0.0%	1 16.7%	0	6
Insulted me in front of others Count Row %	6 100.0%	0 0.0%	0 0.0%	0 0.0%	6
Threw something at me but missed Count Row %	6 100.0%	0 0.0%	0 0.0%	0 0.0%	6
Would not let me do things with other people Count Row %	5 83.3%	0 0.0%	1 16.7%	0	6
Threatened to start dating someone else Count Row %	5 83.3%	0 0.0%	1 16.7%	0	6
Told me I could not talk to a person who is of the gender I date Count Row %	5 83.3%	0 0.0%	1 16.7%	0	6
Started to hit me but stopped Count Row %	6 100.0%	0 0.0%	0 0.0%	0 0.0%	6
Did something purposefully to make me jealous Count Row %	6 100.0%	0 0.0%	0 0.0%	0 0.0%	6

	Never	Once (1 time)	Sometimes (2-5 times)	Often (6+ times)	Responses
Blamed me for bad things they did Count Row %	5 83.3%	0 0.0%	1 16.7%	0 0.0%	6
Threatened to hurt me Count Row %	6 100.0%	0 0.0%	0 0.0%	0 0.0%	6
Made me describe where I was every minute of the day Count Row %	6 100.0%	0 0.0%	0 0.0%	0 0.0%	6
Brought up something from the past to hurt me Count Row %	5 83.3%	0 0.0%	1 16.7%	0	6
Put down my looks Count Row %	5 83.3%	0 0.0%	0 0.0%	1 16.7%	6
Totals Total Responses					6

81. Since coming to Jersey College, how often has a person you've dated/been romantically involved with done the following things to you?

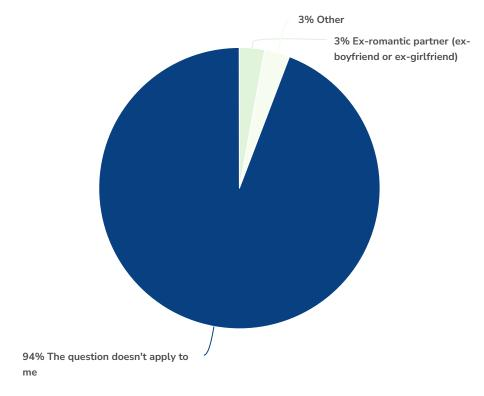
	Never (0)	Once (1 time)	Sometimes (2-5 times)	•	Responses
Built up debt under my name by doing things like using my credit card or running up the cell phone bill Count Row %	6 100.0%	0 0.0%	0 0.0%	0 0.0%	6
Demanded to know how money was spent Count Row %	6 100.0%	0 0.0%	0 0.0%	0 0.0%	6
Did things to keep me from going to my job or my classes Count Row %	6 100.0%	0 0.0%	0 0.0%	0 0.0%	6
Totals Total Responses					6

82. Think about the experiences you marked on the last screen. Now think about the ONE EXPERIENCE that had the greatest effect on you and answer the following questions. What was the gender of the person who did this to you?



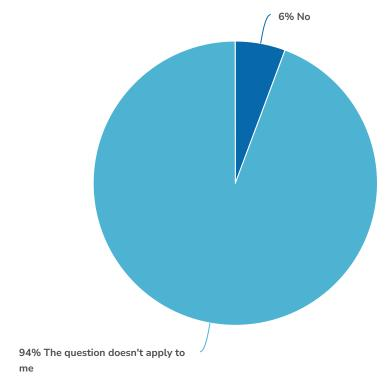
Value	Percent	Responses
Man	5.7%	2
Woman	2.9%	1
The question doesn't apply to me	91.4%	32

83. What was your relationship to the person who did this to you?



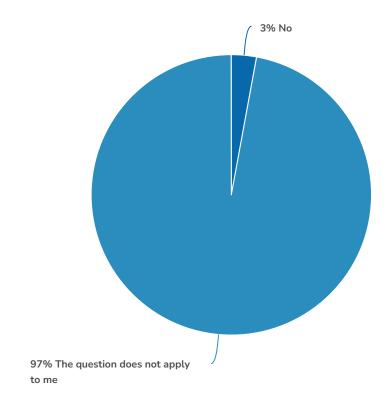
Value	Percent	Responses
Ex-romantic partner (ex-boyfriend or ex-girlfriend)	2.9%	1
Other	2.9%	1
The question doesn't apply to me	94.3%	33

84. Was the other person a current student at Jersey College?



Value	Percent	Responses
No	5.7%	2
The question doesn't apply to me	94.3%	33

85. Was there anyone who saw what happened to you besides the person or people who did this?



Value	Percent	Responses
No	2.9%	1
The question does not apply to me	97.1%	34

86. How many people saw?

87. Did they do anything?

88. Did they confront the situation directly (such as saying/doing something to you, the person who did this, or others present while this incident was happening)?

89. Did that:

90. Did they get assistance fror authority, police, another frience	m someone else (including someone in I etc.)?
	No data to display

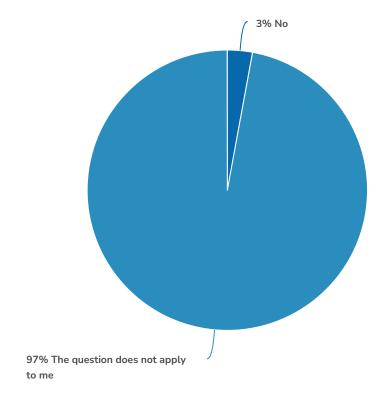
91. Did that:

92. Did they do something else?

Yes - Write In (Required)	Count
Totals	0

93. Did that:

94. Did you tell anyone about the incident(s)?



ValuePercentResponsesNo2.9%1The question does not apply to me97.1%34

95. Did you tell a friend or peer at Jersey College (e.g., roommate, close friend)

96. Did their response

97.	Did v	vou tell	a friend	or peer	NOT	at Jersey	/ College
\sim .	$\mathbf{D}_{1}\mathbf{Q}_{1}$	y oa cet	. a iiiciia		1 1 0 1	46761361	

98. Did their response

99. Did you tell a romantic partner at Jersey College (other than the persor who did this to you)
No data to display

100. Did their response

101. Did you tell a romantic partner NOT at Jersey College (other the person who did this to you)	an the
No data to display	

L03. Did you tell a family member (e.g., parent or guardian, other family nember)

105. Did you tell a religious leader NOT at Jersey College

107. Did you tell a therapist/counselor NOT at Jersey College

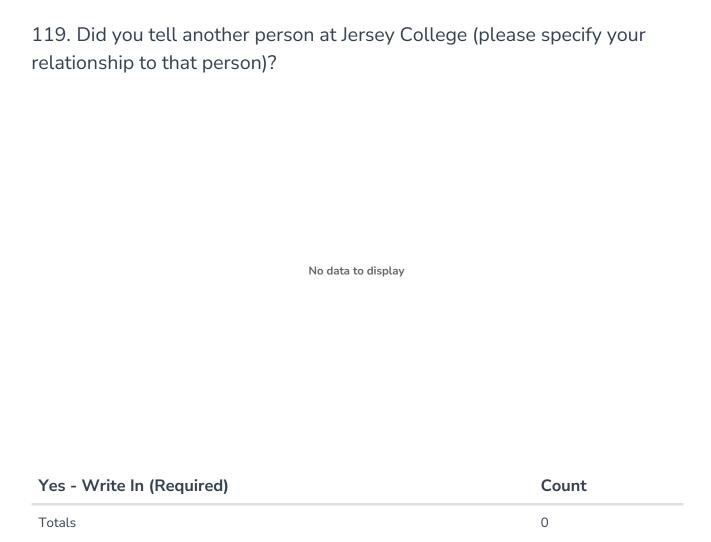
109. Did you tell a healthcare provider NOT at Jersey College

111. Did you tell Jersey College Human Resources

113. Did you tell Jersey College faculty or staff

115.	Did v	you te	ell a	Jersey	College	field	instructo	or/intern	supervisor
		,		,				,	

117. Did you tell the Jersey College Office of Title IX



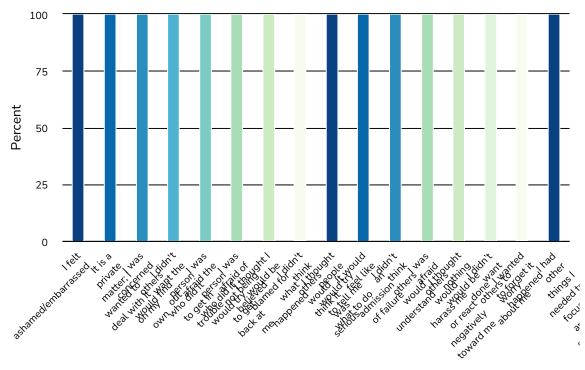


Yes - Write In (Required)	Count
Totals	0

123. How long after the incident did you first tell someone wh	ıat
nappened?	

124. Did you file a formal complaint about this incident to anyone at the College?
No data to display

125. Why didn't you tell anyone (check all that apply)?



Value	Percent	Responses
I felt ashamed/embarrassed	100.0%	1
It is a private matter; I wanted to deal with it on my own	100.0%	1
I was concerned others would find out	100.0%	1
I didn't want the person who did it to get in trouble	100.0%	1
I was afraid the person who did it would try to get back at me	100.0%	1
I was afraid of not being believed	100.0%	1
I thought I would be blamed for what happened	100.0%	1
I didn't think others would think it was serious	100.0%	1
I thought people would try to tell me what to do	100.0%	1
It would feel like an admission of failure	100.0%	1
I didn't think others would understand	100.0%	1
I was afraid others would harass me or react negatively toward me	100.0%	1
I thought nothing would be done	100.0%	1
I didn't want others to worry about me	100.0%	1
I wanted to forget it happened	100.0%	1
I had other things I needed to focus on and was concerned about (classes, work, etc.)	100.0%	1

Other - Write In (Required)	Count
Totals	0

126. The following statements describe how the College might handle it if a student reported an incident of unwanted sexual contact. Use the scale provided to indicate how likely each scenario is.

	Very Unlikely	Unlikely	Neutral	Likely	Very Likely	Responses
Jersey College would take the report seriously. Count Row %	4 7.7%	1 1.9%	14 26.9%	11 21.2%	22 42.3%	52
Jersey College would maintain the privacy of the person making the report. Count Row %	3 5.8%	3 5.8%	14 26.9%	10 19.2%	22 42.3%	52
Jersey College would take steps to protect the safety of the person making the report. Count Row %	4 7.7%	1 1.9%	16 30.8%	11 21.2%	20 38.5%	52
If requested by the victim, Jersey College would forward the report to criminal investigators (for example, the police). Count Row %	4 7.7%	1 1.9%	14 26.9%	9 17.3%	24 46.2%	52
Jersey College would support the person making the report. Count Row %	4 7.7%	2 3.8%	16 30.8%	12 23.1%	18 34.6%	52
Jersey College would take action to address factors that may have led to the unwanted sexual contact. Count Row %	4 7.7%	2 3.8%	14 26.9%	12 23.1%	20 38.5%	52
Jersey College would handle the report fairly. Count Row %	4 7.7%	2 3.8%	15 28.8%	11 21.2%	20 38.5%	52
Totals Total Responses						52

127. The following statements describe how the College might handle it if a student reported an incident of dating or domestic violence. Use the scale provided to indicate how likely each scenario is.

	Very Unlikely	Unlikely	Neutral	Likely	Very Likely	Responses
Jersey College would take the report seriously. Count Row %	2 6.1%	1 3.0%	8 24.2%	6 18.2%	16 48.5%	33
Jersey College would maintain the privacy of the person making the report. Count Row %	2 6.1%	1 3.0%	7 21.2%	7 21.2%	16 48.5%	33
Jersey College would take steps to protect the safety of the person making the report. Count Row %	2 6.1%	1 3.0%	8 24.2%	5 15.2%	17 51.5%	33
If requested by the victim, Jersey College would forward the report to criminal investigators (for example, the police). Count Row %	2 6.1%	1 3.0%	7 21.2%	7 21.2%	16 48.5%	33
Jersey College would support the person making the report. Count Row %	1 3.0%	1 3.0%	8 24.2%	9 27.3%	14 42.4%	33
If you are still reading this survey, please mark "Neutral" for this question. Count Row %	1 3.0%	0 0.0%	25 75.8%	3 9.1%	4 12.1%	33
Jersey College would take action to address factors that may have led to the incident of dating or domestic violence. Count Row %	1 3.0%	1 3.0%	8 24.2%	9 27.3%	14 42.4%	33

	Very Unlikely	Unlikely	Neutral	Likely	Very Likely	Responses
Jersey College would handle the report fairly. Count Row %	1 3.0%	2 6.1%	8 24.2%	8 24.2%	14 42.4%	33

Totals

Total Responses 33

128. The following statements are about how people would react to someone reporting an incident of unwanted sexual contact at Jersey College. Use the scale provided to indicate how likely each scenario is.

	Very Unlikely	Unlikely	Neutral	Likely	Very Likely	Responses
Students would label the person making the report a troublemaker. Count Row %	14 27.5%	13 25.5%	16 31.4%	3 5.9%	5 9.8%	51
Students would have a hard time supporting the person who made the report. Count Row %	16 31.4%	11 21.6%	18 35.3%	3 5.9%	3 5.9%	51
The alleged offender(s) or their friends would try to get back at the person making the report. Count Row %	14 27.5%	9 17.6%	22 43.1%	2 3.9%	4 7.8%	51
Totals Total Responses						51

129. The following statements are about how people would react to someone reporting an incident of dating or domestic violence at Jersey College. Use the scale provided to indicate how likely each scenario is.

	Very Unlikely	Unlikely	Neutral	Likely	Very Likely	Responses
Students would label the person making the report a troublemaker. Count Row %	8 24.2%	6 18.2%	13 39.4%	4 12.1%	2 6.1%	33
Students would have a hard time supporting the person who made the report. Count Row %	7 21.2%	6 18.2%	14 42.4%	4 12.1%	2 6.1%	33
The alleged offender(s) or their friends would try to get back at the person making the report. Count Row %	8 24.2%	4 12.1%	13 39.4%	6 18.2%	2 6.1%	33
Totals Total Responses						33

130. Please indicate how much you agree or disagree with each of the following statements.

	Strongly Disagree	Disagree	Neutral	Agree	Strongly Agree	Responses
People get too offended by sexual comments, jokes, or gestures. Count Row %	13 25.5%	11 21.6%	18 35.3%	8 15.7%	1 2.0%	51
It doesn't really hurt anyone to post sexual comments or photos of people without their consent through e-mail, text, or social media. Count Row %	30 58.8%	9 17.6%	11 21.6%	1 2.0%	0 0.0%	51
A person who is sexually assaulted while they are drunk is at least somewhat responsible for putting themselves in that position. Count Row %	29 56.9%	8 15.7%	11 21.6%	2 3.9%	1 2.0%	51
If one of my friends told me that someone had unwanted sexual contact with them, I would encourage them to report the incident to campus or local police. Count Row %	6 11.8%	1 2.0%	9 17.6%	12 23.5%	23 45.1%	51
It is not necessary to get consent before sexual activity if you are in a relationship with that person. Count Row %	31 60.8%	8 15.7%	8 15.7%	2 3.9%	2 3.9%	51

	Strongly Disagree	Disagree	Neutral	Agree	Strongly Agree	Responses
Accusations of sexual assault are often used by one person as a way to get back at the other person. Count Row %	16 32.0%	13 26.0%	16 32.0%	4 8.0%	1 2.0%	50
A lot of times, what people say is rape is actually consensual sex that they regretted afterwards. Count Row %	21 42.0%	15 30.0%	12 24.0%	2 4.0%	0 0.0%	50
Totals Total Responses						51

131. Using the scale provided, please indicate your level of agreement with the following statements.

	Strongly Disagree	Disagree	Neutral	Agree	Strongly Agree	Responses
If a friend or I experienced unwanted sexual contact, I know where to get help on Jersey College campus. Count Row %	5 9.8%	8 15.7%	16 31.4%	11 21.6%	11 21.6%	51
If a friend or I experienced unwanted sexual contact, I know where to get help off Jersey College campus. Count Row %	4 7.8%	7 13.7%	12 23.5%	13 25.5%	15 29.4%	51
I am aware of and understand Jersey College procedures for dealing with reported incidents of sexual misconduct. O Count Row %	5 9.8%	10 19.6%	16 31.4%	10 19.6%	10 19.6%	51
At Jersey College, I know what services are available for people who experience sexual misconduct. Count Row %	5 9.8%	12 23.5%	18 35.3%	7 13.7%	9 17.6%	51
At Jersey College, students who are accused of perpetrating sexual misconduct are treated fairly. Count Row %	6 11.8%	3 5.9%	28 54.9%	6 11.8%	8 15.7%	51
At Jersey College, when an accused student is found responsible for sexual misconduct, appropriate disciplinary action is taken. Count Row %	3 5.9%	0	25 49.0%	10 19.6%	13 25.5%	51

Totals

Total Responses 51

132. Using the scale provided, please indicate your level of agreement with the following statements.

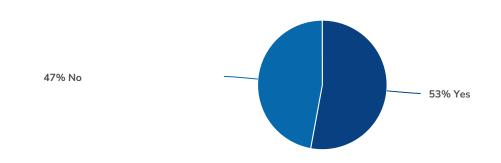
	Strongly Disagree	Disagree	Neutral	Agree	Strongly Agree	Responses
If a friend or I experienced dating or domestic violence, I know where to get help on Jersey College campus. Count Row %	4 12.1%	3 9.1%	6 18.2%	14 42.4%	6 18.2%	33
If a friend or I experienced dating or domestic violence, I know where to get help off Jersey College campus. Count Row %	3 9.1%	3 9.1%	5 15.2%	14 42.4%	8 24.2%	33
I am aware of and understand Jersey College procedures for dealing with reported incidents of dating or domestic violence Count Row %	2 6.1%	4 12.1%	8 24.2%	14 42.4%	5 15.2%	33
At Jersey College, I know what services are available for people who experience dating or domestic violence Count Row %	4 12.1%	6 18.2%	5 15.2%	13 39.4%	5 15.2%	33
At Jersey College, students who are accused of perpetrating dating or domestic violence are treated fairly Count Row %	0 0.0%	1 3.0%	15 45.5%	15 45.5%	2 6.1%	33

	Strongly Disagree	Disagree	Neutral	Agree	Strongly Agree	Responses
At Jersey College, when an accused student is found responsible for dating or domestic violence, appropriate disciplinary action is taken Count Row %	1 3.0%	2 6.1%	13 39.4%	14 42.4%	3 9.1%	33

Totals

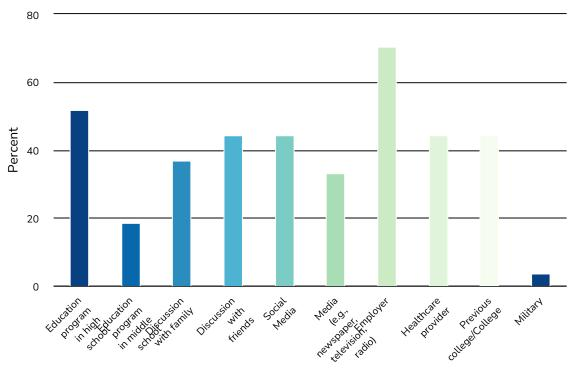
Total Responses 33

133. Before coming to Jersey College, had you received any information or education (that did not come from Jersey College) about unwanted sexual contact?



Value	Percent	Responses
Yes	52.9%	27
No	47.1%	24

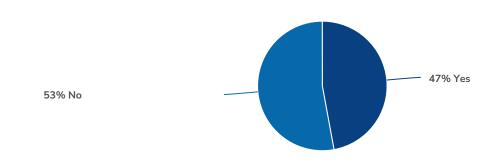
134. Did you get this information from: (check all that apply)



Value	Percent	Responses
Education program in high school	51.9%	14
Education program in middle school	18.5%	5
Discussion with family	37.0%	10
Discussion with friends	44.4%	12
Social Media	44.4%	12
Media (e.g., newspaper, television, radio)	33.3%	9
Employer	70.4%	19
Healthcare provider	44.4%	12
Previous college/College	44.4%	12
Military	3.7%	1

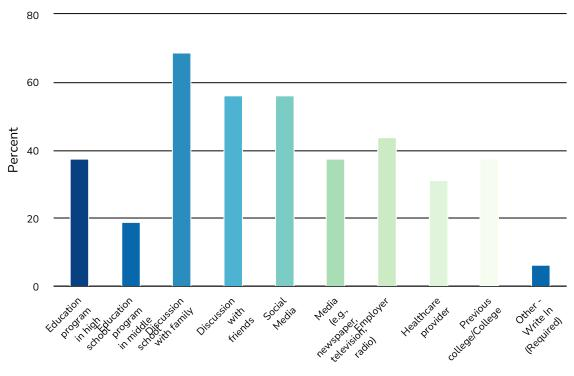
Other - Write In (Required)	Count
Totals	0

135. Before coming to Jersey College, had you received any information or education (that did not come from Jersey College) about dating or domestic violence?



Value	Percent	Responses
Yes	47.1%	16
No	52.9%	18

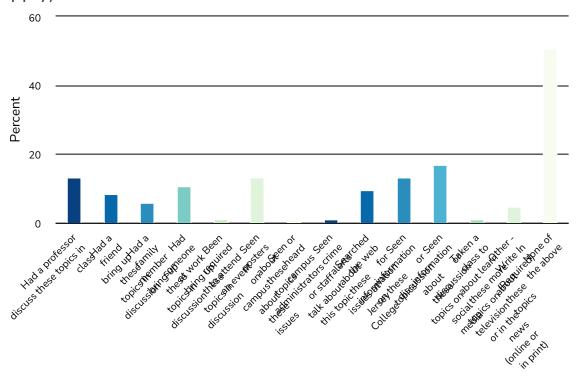
136. Did you get this information from: (check all that apply)



Value	Percent	Responses
Education program in high school	37.5%	6
Education program in middle school	18.8%	3
Discussion with family	68.8%	11
Discussion with friends	56.3%	9
Social Media	56.3%	9
Media (e.g., newspaper, television, radio)	37.5%	6
Employer	43.8%	7
Healthcare provider	31.3%	5
Previous college/College	37.5%	6
Other - Write In (Required)	6.3%	1

Other - Write In (Required)	Count
domestic counselor	1
Totals	1

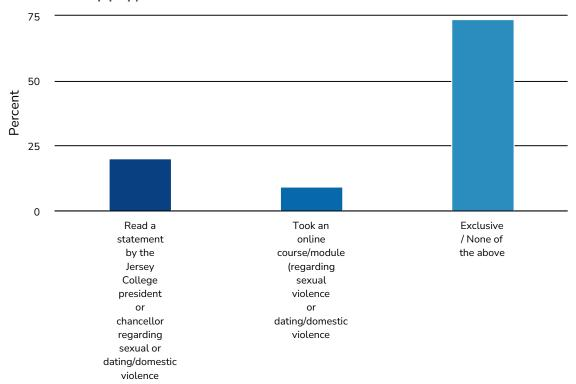
137. Since coming to Jersey College, which of the following have you done in reference to sexual violence and/or dating/domestic violence? (check all that apply)



Value	Percent	Responses
Had a professor discuss these topics in class	13.3%	11
Had a friend bring up these topics in discussion	8.4%	7
Had a family member bring up these topics in discussion	6.0%	5
Had someone at work bring up these topics in discussion	10.8%	9
Been required to attend an event on campus about these issues	1.2%	1
Seen posters about these topics	13.3%	11
Seen or heard campus administrators or staff talk about this topic	1.2%	1
Seen crime alerts about these issues at Jersey College	1.2%	1
Searched the web for information on these topics	9.6%	8
Seen information or discussion about these topics on social media	13.3%	11
Seen information or discussion about these topics on television or in the news (online or in print)	16.9%	14
Taken a class to learn more about these topics	1.2%	1
Other - Write In (Required)	4.8%	4
None of the above	50.6%	42

Other - Write In (Required)	Count
IIn service at my job	1
N/A	1
my self	1
yearly classes from my job	1
Totals	4

138. Since coming to Jersey College, have you done any of the following? (check all that apply)



Value	Percent	Responses
Read a statement by the Jersey College president or chancellor regarding sexual or dating/domestic violence	20.2%	17
Took an online course/module (regarding sexual violence or dating/domestic violence	9.5%	8
Exclusive / None of the above	73.8%	62

139. Please use the following scale to indicate how aware you are of the function of the campus and community resources specifically related to unwanted sexual contact/sexual violence and dating/domestic violence at JERSEY COLLEGE listed below.

	Not at all Aware	Slightly Aware	Somewhat Aware	Very Aware	Extremely Aware	Responses
Office of Title IX Count Row %	42 50.0%	8 9.5%	23 27.4%	8 9.5%	3 3.6%	84
Associate Dean Count Row %	31 36.9%	5 6.0%	23 27.4%	19 22.6%	6 7.1%	84
i-Care Program Count Row %	28 33.3%	7 8.3%	29 34.5%	16 19.0%	4 4.8%	84
Totals Total Responses						84

140. Using the scale provided, please indicate how likely you would be to do the following things in the future, if you had the opportunity.

	Very Unlikely	Unlikely	Neutral	Likely	Very Likely	Responses
Approach someone I know if I thought they were in an abusive relationship and let them know I'm here to help. Count Row %	3 3.7%	2 2.4%	21 25.6%	31 37.8%	25 30.5%	82
Let someone who I suspect has been sexually assaulted know I'm available for help and support. Count Row %	2 2.4%	2 2.4%	20 24.4%	32 39.0%	26 31.7%	82
Ask someone who seems upset if they are okay or need help. Count Row %	1 1.2%	1 1.2%	16 19.5%	30 36.6%	34 41.5%	82
If someone said they had an unwanted sexual experience but they don't call it rape, I would express concern or offer to help. Count Row %	1 1.2%	3 3.7%	17 20.7%	34 41.5%	27 32.9%	82
Express concern to someone I know who has unexplained bruises that may be signs of abuse in relationship. Count Row %	2 2.4%	1 1.2%	21 25.6%	30 36.6%	28 34.1%	82
Stop and check in on someone who looks intoxicated when they are being taken upstairs at a party. Count Row %	3 3.7%	1 1.2%	19 23.2%	31 37.8%	28 34.1%	82

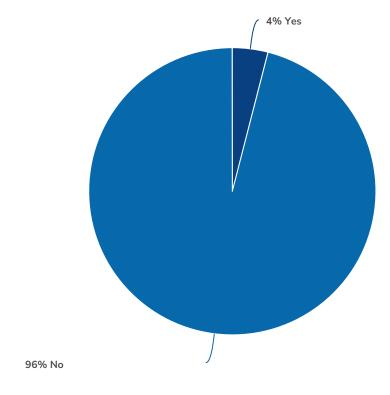
	Very Unlikely	Unlikely	Neutral	Likely	Very Likely	Responses
See a guy talking to a woman I know. He is sitting close to her and by look on her face I can see she is uncomfortable. I ask her if she is okay or try to start a conversation with her. Count Row %	2 2.4%	1 1.2%	20 24.4%	31 37.8%	28 34.1%	82
See someone and their partner. Partner has fist clenched around the arm of person and person looks upset. I ask if everything is okay. Count Row %	2 2.4%	2 2.4%	24 29.3%	25 30.5%	29 35.4%	82
Ask someone who is being shoved or yelled at by their partner if they need help. Count Row %	2 2.4%	1 1.2%	17 20.7%	30 36.6%	32 39.0%	82
Tell someone if I think their drink was spiked with a drug. Count Row %	2 2.4%	2 2.4%	16 19.5%	23 28.0%	39 47.6%	82

Totals

Total Responses

82

141. Since coming to Jersey College, have any other students at Jersey College told you they were a victim of an unwanted sexual experience?

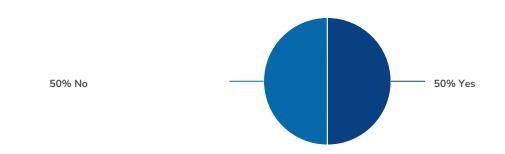


Value	Percent	Responses
Yes	4.0%	2
No	96.0%	48

142. How many students told you they were a victim of an unwanted sexual experience?

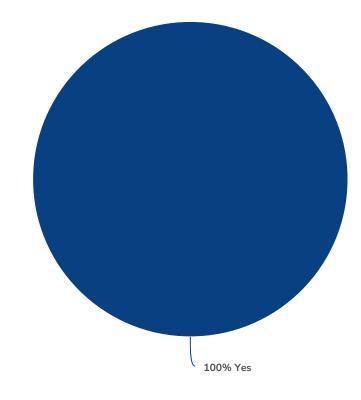
ResponseID	Response
7	1
27	1

143. Think about the most recent time someone told you they were a victim. Did you feel that you knew how to respond in a helpful way?



Value	Percent	Responses
Yes	50.0%	1
No	50.0%	1

144. Think about the most recent time someone told you they were a victim. Do you believe that your response was helpful to the student?



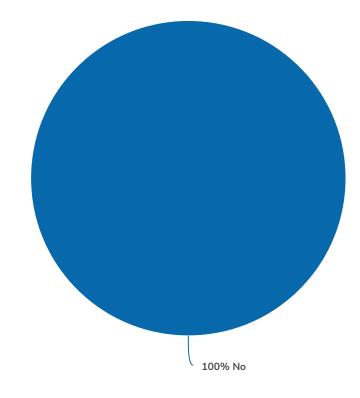
Value	Percent	Responses
Yes	100.0%	2

145. Think about the most recent time someone told you they were a victim. Did you feel comfortable talking to the student about their unwanted sexual experience?



Value	Percent	Responses
Yes	100.0%	2

146. Since coming to Jersey College, have any other students at Jersey College told you they were a victim of dating or domestic violence?



Value	Percent	Responses
No	100.0%	33

147. How many students told you they were a victim of dating or domestic violence?

Responsel D Response

148. Think about the most recent time someone told you they	were a
victim. Did you feel that you knew how to respond in a helpfu	l way?

No data to display

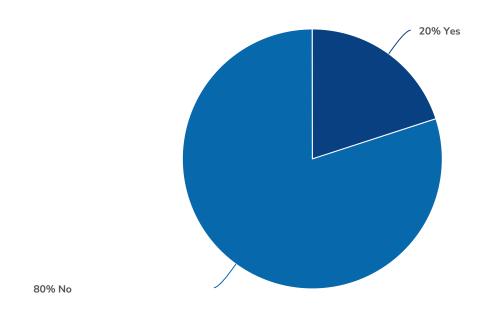
149. Think about the most recent time someone told you they were a
victim. Do you believe that your response was helpful to the student?

No data to display

150. Think about the most recent time someone told you they v	were a
victim/ Did you feel comfortable talking to the student about da	ating?

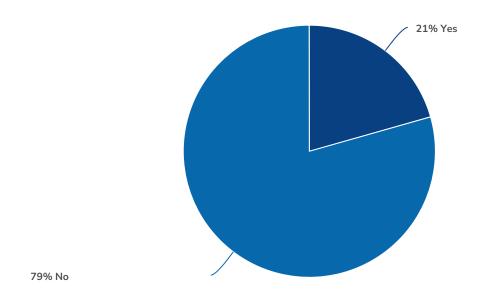
No data to display

151. Has anyone you know – a friend or a family member – ever been forced or coerced by another person to do something sexually that they did not want to do, that you know of?



Value	Percent	Responses
Yes	20.0%	10
No	80.0%	40

152. Has anyone you know – a friend or a family member – ever been in a relationship that involved dating or domestic violence, that you know of?



Value	Percent	Responses
Yes	20.6%	7
No	79.4%	27

153. Do you have additional comments, suggestions, or feedback for us?

ResponseID	Response
9	NO
11	none
12	No
16	No
24	no
28	no
29	no
31	no
49	no
50	no
56	no
60	No
61	Not at this time.
62	Section two explanation before questions were disgusting and not necessary
63	N/A
67	No
69	none
72	no
73	i need help to pass my classes
76	NO
80	na
81	no
85	No

ResponseID	Response
87	no
93	No